Neosis-Diagnosing Tool

Vikas Madhava^{1*}, Nishanth B², Mohammed Hashir³, Mohammed Mazhar⁴, Chaithra N⁵

^{1, 2, 3, 4,5}School of Computing and Information Technology, REVA University, Karnataka, India

Corresponding Author: vikas.madhava.97p@gmail.com

DOI: https://doi.org/10.26438/ijcse/v7si14.356360 | Available online at: www.ijcseonline.org

Abstract— Overseeing regularly developing information in the wellbeing segment is a significant enormous issue. Existing framework comprises of an individual who deals with the information and overseeing in records, despite the fact that in numerous clinics which utilize top of the line advances the information is overseen in databases. Here this is overseen by an IT individual who is definitely not a therapeutic expert subsequently there is a probability of blunder while information goes from specialist to the individual; even a touch of mistake can have deadly outcomes. Our answer for this issue is building up the innovation to decrease all the above-expressed issues, disentangling information passage methodology for restorative experts and recovery of the specific information which is spared beforehand. The Impact done by building up this innovation is streamlining the working example and expanding the effectiveness in work and upgrading the time and diminishing the likelihood of mistake, prompting a stage which is quick and dependable

Keywords- Diagnosing, Machine Learning, Data Management, Data Security, Digitization, Medication.

I. INTRODUCTION

Medicinal information the board is the way toward putting away, verifying, and investigating information taken from various sources. Dealing with the abundance of accessible Medical information enables wellbeing frameworks to make clear and extensive perspectives on patients; help in giving customize medications to the patient, help in improved correspondence, and furthermore in upgrading wellbeing results.

In what manner can a doctor genuinely improve the results by and give care at the most minimal expense?

Be that as it may, essentially demonstrating the rate of patients with a condition who have turned out to be better doesn't generally mean it demonstrates a quantifiable distinction. Hence, Medical associations need to utilize information extraction devices and innovation to show quality improvement. Such information will just turn out to be increasingly essential in future and acquire development the utilization of innovation as pay-for-execution contracting and afterward the Medicare Physician Quality Reporting System (PQRS) activities.

Estimating information — including quiet announced side effects, intricacies, and upgrades after some time — may appear to be an overwhelming errand to rehearses, yet there are a lot of ways practices can build up benchmarks by which to gauge quality improvement [1].

Taking a gander at the benchmarks, (for example, the normal all out expense of information the board) as one of the real offices that create benchmark estimates comparative as the National Quality Forum. After the benchmarks which are used to recognize the region which it should have been improved, you're training needs objectives to be made due with improving quality on those benchmarks. At long last, execute a procedure to break down the crude information. Physicians ordinarily need three utilization of value improvement ventures isn't having justifiable or explicit innovation, (for example, intercessions that the specific benchmarks are not accomplished by the patients) luckily, there are numerous advances in the market that can help rehearses with breaking down data.

II. NEOSIS DIAGNOSIS TOOL

Neosis is a digital assistant which encourages the specialists to store all subtleties of patient, break down it. This improves the correspondence and improves the execution in work. As the present situation the Doctor's do not have the utilization of innovation and this leads them to misfortune in time and increment outstanding burden in the event that in these spots, innovation is connected then it will be an extraordinary assistance and furthermore improve the utilization of innovation in the nation. Tech which we have created covers three noteworthy areas:

- i. Data Management
- ii. Data Analytics
- iii. Data Security

iv. Machine Learning

Figure 1 shows the system architecture of the application where there is module of doctor's login. Once the user logs in successfully, the user can also register the other patient's data and retrieve the details of the already registered users. If the user enters wrong credentials less than three times. The application gets locked and it terminates. The data retrieved will have the details like the issues, medications given to the patients. The application also gives the statistics based on monthly basis and daily basis, number of patients on health issues and visitors. The application also gives the details regarding the number of inpatients, outpatients and the beds available [2].

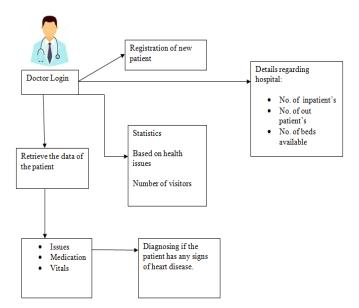


Figure 1: System Architecture

- i. Data Management: It is a system that the advancement and execution of information designs, practices, strategies, and techniques that deal with the full lifecycle appropriately of information.
- ii. Data Analytics: Investigation of information is a procedure of reviewing, changing and demonstrating information with the objective of finding helpful data.
- iii. Data Security: The information and the database is shielded from damaging powers and from unapproved access from different clients.
- iv. Machine Learning: Machine learning (ML) is the scientific study of algorithms and statistical models that computer systems use to effectively perform a specific task without using explicit instructions, relying on patterns and inference instead. It is seen

as a subset of artificial intelligence. Machine learning algorithms build a mathematical model of sample data, known as "training data", in order to make predictions or decisions without being explicitly programmed to perform the task [3].

2.1 Algorithm Used

The Algorithm used for the prediction of the heart disease is Naive Bayes Algorithm. It is an AI calculation utilized for forecast. It is an administered learning strategy utilized for grouping which helps in characterizing the record to a specific class. The word managed in this setting implies that the dataset will hold the records of information and relating yield esteems and the model will gain from this dataset and anticipate the class of obscure record. It is recorded as one of the straightforward and simplest calculations to make models which can anticipate the outcomes.

Naive Bayes calculation depends on Bayes hypothesis which states that "The nearness of a specific element in a class is totally free of the nearness of some other include". The word Naive methods the presumption of solid autonomy among the highlights

Working of Naive Bayes calculation:

- Analyze the info dataset given and convert that into recurrence table.
- Next advance is to discover the probability table by finding the probabilities.

• And the last advance is to apply the Naive Bayesian condition and ascertaining the back likelihood of each class in the dataset. The classes with the greatest back likelihood will be the last result

III. RESULT AND DISCUSSION

The created programming effectively deals with the information. It accepts all the parameter as the contribution from the specialist and stores it in the social database and at whatever point there is a need the patient information will be gotten with no issue. It takes subtleties of an assortment of patients consistently and examines the information and the investigated information is anticipated as a pie outline [4].

International Journal of Computer Sciences and Engineering

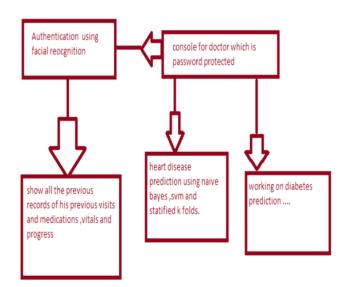


Figure 2: Block Diagram

The Figure 2 represents the block diagram of the application, were the doctor first login through a specific password. The identification of the patient is done using Facial recognition. To make specialists work life simple it keeps the track of inpatients and most of the number of confirmations accessible. It keeps the check of outpatients of that specific day. Figure 3 demonstrates the login page where it takes the username and secret phrase for the validation. In the event that the patient's profile isn't enlisted, at that point, it accepts the subtleties as appeared in Figure 4. Subsequent to putting away the patient profile it tends to be getting back as appeared in Figure 5. This application keeps the track of the number of void beds.



Figure 3: Doctor's Login

Vol. 7(14), May 2019, E-ISSN: 2347-2693



Figure 4: Input patient details

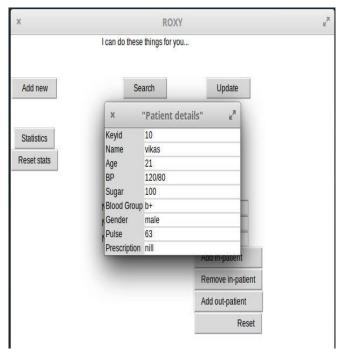
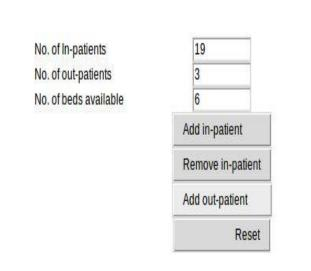


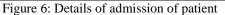
Figure 5: Output of patient details

This application records the assortment classification of patients who are going to the specialist the information is given as appeared in Figure 7 these insights are put away in the database and this information is being examined and delineated through diagram as appeared in Figure 8.

International Journal of Computer Sciences and Engineering

Vol. 7(14), May 2019, E-ISSN: 2347-2693





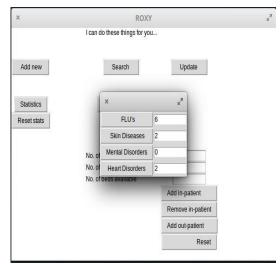


Figure 7: Statistics of diseases

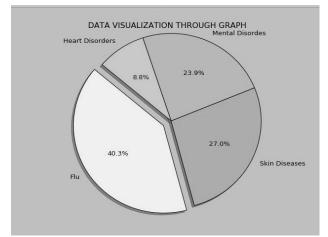


Figure 8: Data Visualization through Graph

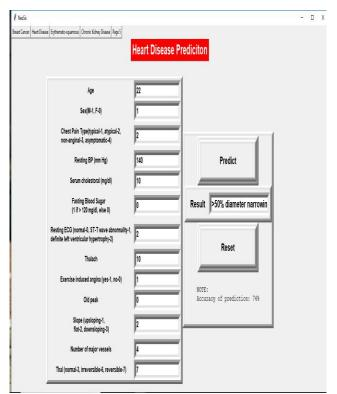


Figure 9: Diagnostic Tool

Utilizing the information the Diagnosing module Figure 9 takes the information and investigation and delineates if the patient gets an opportunity of getting any heart illness using the algorithm a result is formed and this result is used in the prediction.

IV. CONCLUSION AND FUTURE SCOPE

The wellbeing division is approximately 200-250 billion USD industry just in India in the event that we can lessen their hazard and increment their productivity and diminish their administration costs this field in the market is undiscovered on the off chance that we can do it it'll be incredible and it benefits us too. For a doctor his time is extremely valuable, additional time is equivalent to more lives spared or more medical problems illuminated and we endeavour to give him additional time.

Future work incorporates making it a voice-based menial helper by utilizing normal language handling toolbox this will make the application progressively intelligent and easy to use. The capacity will be done in Cloud with the goal that the application can be gotten to from anyplace by the client making the application increasingly available. For further improvements, the Android, IOS and Windows Tablet application will be created.

References

- [1]Raghupathi W. Data Mining in Health Care. In: Kudyba S, editor. Healthcare Informatics: Improving Efficiency and Productivity. 2010. pp. 211–223.
- [2] What is Patient-centered Health Care? A Review of Definitions and Principles. 2nd ed. London: IAPO; 2007. International Alliance of Patients' Organizations; pp. 1–34.
- [3] Washington, DC: National Academies Press; 2001.Institute of Medicine, Crossing the Quality Chasm-A New Health System for the 21st Century.
- [4] 4. Chin R, Lee BY. Economics and patient reported outcomes, Principles and practice of clinical trial medicine. London, Amsterdam, Burlington, San Diego: Elsevier Inc; 2008. pp. 145–66.